CAPE TOW



Available Colors



Geel - GEE



Groen - GRO



Grys - GRY



Ivoo



Rooi - ROO





Geel - GEE



Groen - GRO



Grys - GRY



Ivoor - IVO







Geel - GEE



Groen GRO



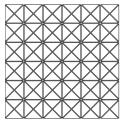
Grys - GRY

ROO

Swart - SWA









115⁄8" x 115⁄8" Bo-Kaap Blocks Mosaic





Shark Tooth Serge Mosaic



Merchandising materials and samples are for general reference only and representative of a product's potential characteristics. Tile is subject to variation in color/shade, size, texture, and finish. Field, mosaic and trim tile may not match exactly. Blend tiles from different boxes to achieve consistent shade distribution. Installer and end user must conduct a dry mock layout under proper lighting conditions to inspect the product. Installation constitutes product acceptance. Improper installation, application, use, care and maintenance voids warranty. Reference the TCNA Handbook and ANSI for installation guidance. Please visit alysedwards.com for current product information. We reserve the right to make product changes at any time without notice.

AECCAPSTS ••• 9⁷/8" x 10⁷/8"

CAPE TOWN



Available Colors



Ivoor - IVO




Grys - GRY

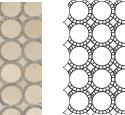
Grys - GRY

Grys - GRY

Available Sizes



AECCAPCR••• 10¹/4" x 12¹/8" Cross Rhodes Mosaic



AECCAPGPG••• 111¹/4" x 111¹/4" Green Point Goal Mosaic



Patio: Grys, Diamond in the Rough





Ivoor - IVO

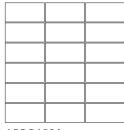


lvoor - IVO



Liggrys - **LIG**

AECCAPTMT••• Pat 111¼" x 125%" Table Mountain Treads Mosaic



AECCAP24••• 2" x 4" Mosaic On 11¾" x 11¾" Mesh Mounted Sheet

Applications							
Interior Floor	Interior Wall	Exterior Floor	Exterior Wall	Shower Floor	Shower Wall	Counter Top	Pool/ Fountain
Yes	Yes	No	Yes	Residential Only	No Steam Showers	Yes	No

Toup - **TOU**

2/21

Merchandising materials and samples are for general reference only and representative of a product's potential characteristics. Tile is subject to variation in color/shade, size, texture, and finish. Field, mosaic and trim tile may not match exactly. Blend tiles from different boxes to achieve consistent shade distribution. Installer and end user must conduct a dry mock layout under proper lighting conditions to inspect the product. Installation constitutes product acceptance. Improper installation, application, use, care and maintenance voids warranty. Reference the TCNA Handbook and ANSI for installation guidance. Please visit alysedwards.com for current product information. We reserve the right to make product changes at any time without notice.